SKCH 40



SEMIPONT[®] 2

Controllable Bridge Rectifiers

SKCH 40

Features

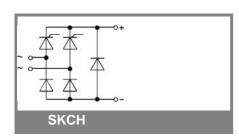
- Fully controlled single phase bridge rectifier
- Robust plastic case with screw terminals
- Large, isolated base plate
- Blocking voltage to 1600V
- High surge currents
- Easy chassis mounting
- UL recognized, file no. E 63 532

Typical Applications*

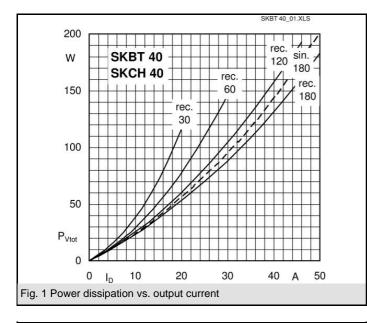
- For DC drives with a fixed direction of rotation
- Controlled field rectifiers for DC motors
- Controlled battery charger rectifiers
- 1) Painted metal shield of minimum 250 x 250 x 1 mm: $R_{th(c-a)} = 1.8 \text{ K/W}$

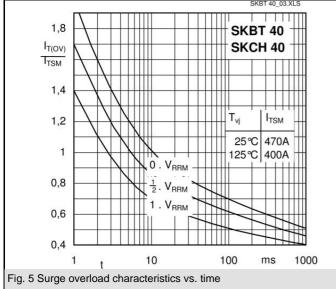
V _{RSM}	V _{RRM} , V _{DRM}	I _D = 40 A (full conduction)
V	V	(T _c = 92 °C)
400	400	SKCH 40/04
800	800	SKCH 40/08
1200	1200	SKCH 40/12
1400	1400	SKCH 40/14
1600	1600	SKCH 40/16

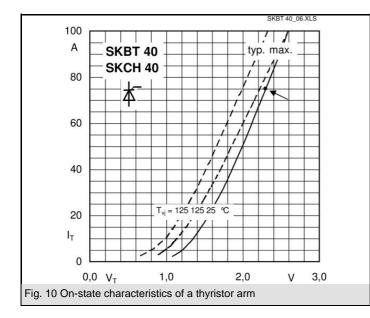
Symbol	Conditions	Values	Units
I _D	T _c = 85 °C	46	А
	T _a = 45 °C; chassis ¹⁾	15	А
	T _a = 45 °C; R4A/120	18	А
	T _a = 45 °C; P13A/125	18	А
	T _a = 45 °C; P1A/120	28	А
I _{TSM} , I _{FSM}	T _{vi} = 25 °C; 10 ms	470	A
	T _{vi} = 125 °C; 10 ms	400	А
²t	T _{vi} = 25 °C; 8,3 10 ms	1100	A²s
	T _{vj} = 125 °C; 8,3 10 ms	800	A²s
V _T	T _{vi} = 25 °C; I _T =75 A	max. 2,3	V
V _{T(TO)}	T _{vi} = 125 °C;	max. 1	V
Т	T _{vi} = 125 °C	max. 16	mΩ
_{DD} ; I _{RD}	$T_{vj} = 125 \text{ °C}; V_{DD} = V_{DRM}; V_{RD} = V_{RRM}$	max. 10	mA
gd	T _{vi} = 25 °C; I _G = 1 A; di _G /dt = 1 A/μs	1	μs
gr	$V_{\rm D} = 0.67 \cdot V_{\rm DRM}$	1	μs
(dv/dt) _{cr}	T _{vi} = 125 °C	max. 500	V/µs
(di/dt) _{cr}	T _{vi} = 125 °C; f = 50 Hz	max. 50	A/µs
t q	T _{vi} = 125 °C; typ.	80	μs
I _H	T _{vi} = 25 °C; typ. / max.	100 / 200	mA
IL	$T_{vi} = 25$ °C; R _G = 33 Ω	250 / 400	mA
V _{GT}	T _{vi} = 25 °C; d.c.	min. 3	V
I _{GT}	T _{vi} = 25 °C; d.c.	min. 150	mA
V _{GD}	T _{vi} = 125 °C; d.c.	max. 0,25	V
GD	T _{vi} = 125 °C; d.c.	max. 5	mA
R _{th(j-c)}	per thyristor / diode	1	K/W
ui(j-0)	total	0,25	K/W
R _{th(c-s)}	total	0,05	K/W
г		- 40 + 125	°C
Т _{vj} т		- 40 + 125	0°C
T _{stg}	a. c. 50 Hz; r.m.s.; 1 s / 1 min.	3600 (3000)	V
V _{isol}	to heatsink	5	Nm
M _s M₊	to terminals	3	Nm
m		165	g
	SKCH	G 19	9
Case	SIGH	6 19	

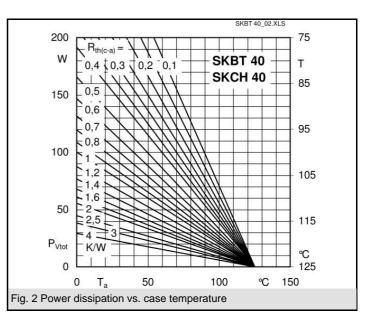


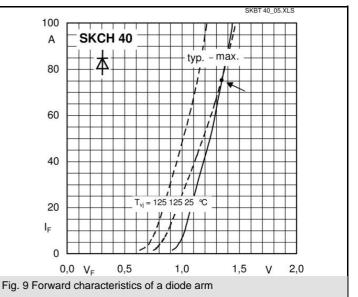
SKCH 40

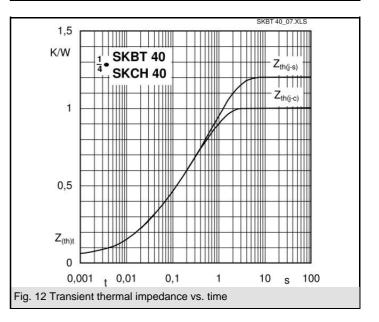




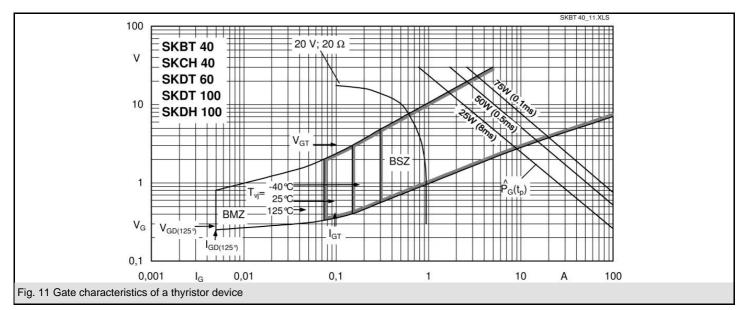


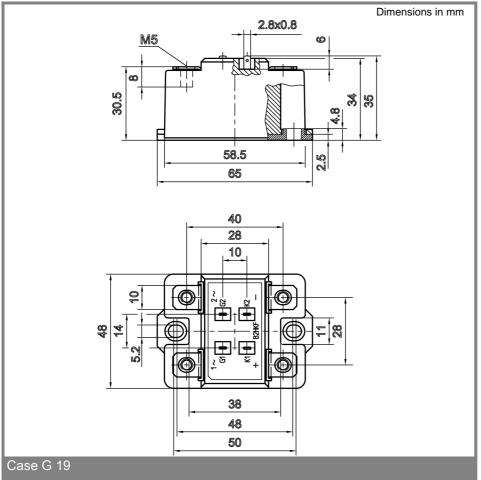






SKCH 40





* The specifications of our components may not be considered as an assurance of component characteristics. Components have to be tested for the respective application. Adjustments may be necessary. The use of SEMIKRON products in life support appliances and systems is subject to prior specification and written approval by SEMIKRON. We therefore strongly recommend prior consultation of our personal.